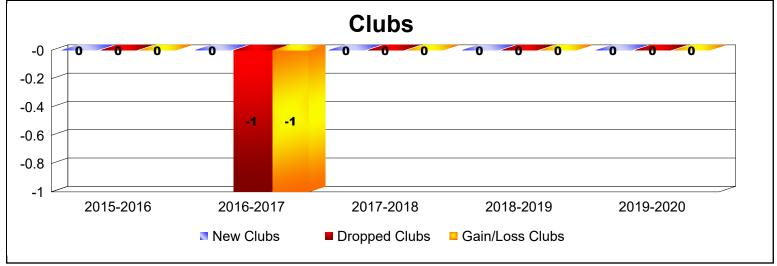
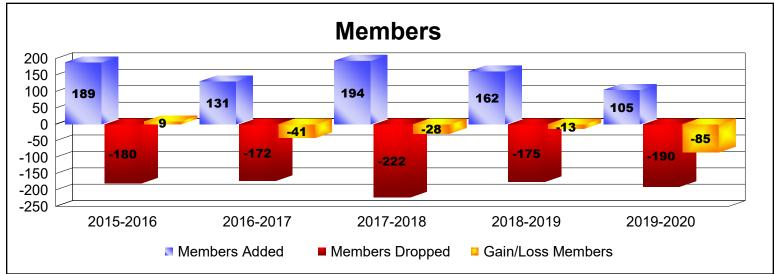
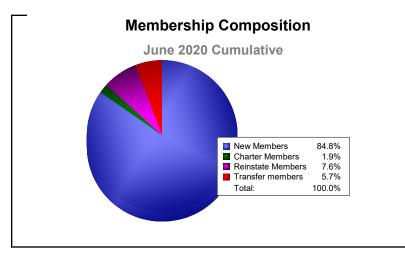
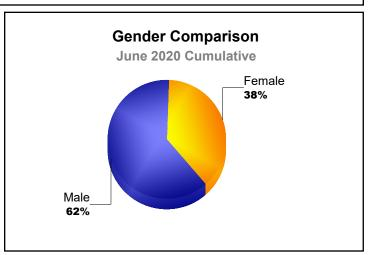
District A 3 As of June 2020 Cumulative

Year	New Clubs	Dropped Clubs	Gain/ Loss Clubs	New Members	Charter Members	Reinstate Members	Transfer Members	Total Member Added	Total Members Dropped	Gain/ Loss Members
2015-2016	0	0	0	153	2	8	26	189	-180	9
2016-2017	0	-1	-1	105	1	9	16	131	-172	-41
2017-2018	0	0	0	168	4	9	13	194	-222	-28
2018-2019	0	0	0	138	0	17	7	162	-175	-13
2019-2020	0	0	0	89	2	8	6	105	-190	-85
Average	0	0	0	131	2	10	14	156	-188	-32









MBR0065 Page 1 of 1 7/7/2020 3:39:35AM